

Town of Innisfil **Community Development Standards Branch**

2101 Innisfil Beach Road Innisfil, Ontario L9S 1A1 705-436-3710

Building Permit Requirements

Decks

The following information is required at submission. Complete submissions can be processed within 10 business days. It is advisable to review the Zoning By-law to determine size restrictions for your property prior to application. If lot grading has not been certified, permission may be required from the grading consultant.

Building Permit Application Package

	<u>9</u>	Territ Application Lackage			
1.	C	ompleted building permit application consisting of:			
	 "Schedule 1: Designer Information" "Owner's Authorization for Agent to Make an Application", ifapplicable Conservation Authority Approval, if applicable 				
2.	On	e (1) copy (.pdf format) of plans and specifications drawn to scale which must include:			
	•	Site Plan showing: ☐ Entire property with lot dimensions ☐ The location, dimensions and setbacks to property lines of the proposed deck ☐ The dimensions and location of all existing buildings (i.e. house, shed) on the property ☐ Setbacks of the proposed deck to any on-site sewage system components, if applicable			
	•	Plan and Section Drawings Foundation:			



Town of Innisfil

Community Development Standards Branch
2101 Innisfil Beach Road
Innisfil, Ontario

L9S 1A1 705-436-3710

Applications are submitted through <u>Cloudpermit</u> - an online system to apply and track building permits, make payments, request inspections, and receive email updates on the building permit process.

Fees & Issuance

- 1. A non-refundable application fee is due at the time of application submission. The application fee will be credited to your total amount due prior to permit issuance.
- 2. The balance of fees are due before the permit can be issued. You will receive a notification with your total and payment instructions. Once all fees are paid, the permit will be issued in Cloudpermit.

Note: Fees are charged in accordance with the Town's Fees and Charges By-law, and are subject to change.

General Building Inquiries:

buildingpermit@innisfil.ca 705-436-3710

Schedule 1 Designer Information



Town of Innisfil Building Department 2101 Innisfil Beach Road, INNISFIL, ON L9S 1A1

Tel: 705-436-3710 1-888-436-3710 Fax: 705-436-7120

Use one form for each individual who reviews and takes responsibility for design activities with respect to the project.

A. Project Information						
Building number, street name			Unit no.	Lot/con.		
Municipality	Plan number/ other description					
B. Individual who reviews and ta	kes responsit	pility for design activitie	es			
Name		Firm				
Street address			Unit no.	Lot/con.		
Municipality	Postal code	Province	E-mail	•		
Telephone number	Fax number (Cell number				
C. Design activities undertaken k	oy individual i	dentified in Section B.	[Building Code	Table 3.5.2.1.		
☐ Small Buildings ☐ Large Buildings ☐	□ HVAC – Ho □ Building Ser □ Detection, L □ Fire Protectio	rvices .ighting and Power				
D. Declaration of Designer						
1		declare that ((choose one as a	appropriate).		
(print name)		doolare triat ((01100000001100000	дрргорпато).		
☐ I review and take responsibility for the design work on behalf of a firm registered under subsection 3.2.4.of Division C, of the Building Code. I am qualified, and the firm is registered, in the appropriate classes/categories. Individual BCIN:						
	Firm BCIN:					
☐ I review and take responsibility for the design and am qualified in the appropriate category as an "other designer" under subsection 3.2.5.of Division C, of the Building Code. Individual BCIN:						
Basis for exemption from registration:						
The design work is exempt from the registration and qualification requirements of the Building Code.						
Basis for exemption from registration and qualification:						
I certify that:						
 The information contained in this schedule is true to the best of my knowledge. I have submitted this application with the knowledge and consent of the firm. 						
Date		Signat	ture of Designer			

NOTE:

- 1. For the purposes of this form, "individual" means the "person" referred to in Clause 3.2.4.7(1) d).of Division C, Article 3.2.5.1. of Division C, and all other persons who are exempt from qualification under Subsections 3.2.4. and 3.2.5. of Division C.
- 2. Schedule 1 is not required to be completed by a holder of a license, temporary license, or a certificate of authorization, issued by the Ontario Association of Architects. Schedule 1 is also not required to be completed by a holder of a license to practise, a limited license to practise, or a certificate of authorization, issued by the Association of Professional Engineers of Ontario.

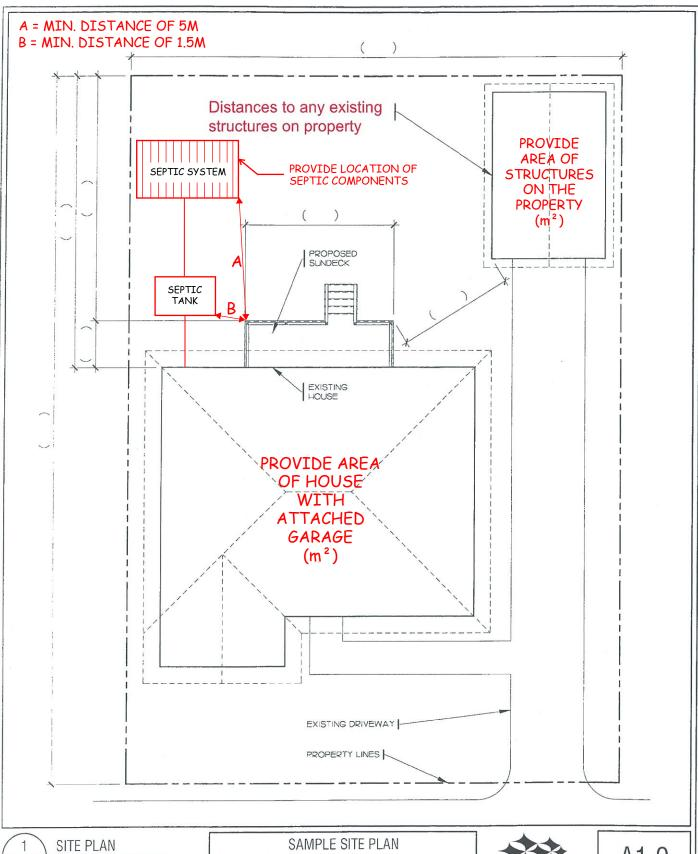
Owner's Authorization for Agent to Make an Application



Town of Innisfil Building Department 2101 Innisfil Beach Road, INNISFIL, ON L9S 1A1

> Tel: 705-436-3710 1-888-436-3710 Fax: 705-436-7120

Date:	Permit No.:					
Proposed Work:						
Location:						
The undersigned, being the owner(s) of the a	above referenced property, authorizes					
Applicant Name	Address					
to apply for a permit for the above referenced project on my behalf. I understand that I shall be responsible for the terms of the conditions contained in the permit.						
(If owner is an INDIVIDUAL)						
Owner's Name	Address					
Owner's Signature	Phone No. / E-Mail					
(If owner is a CORPORATION)						
Owner's Name	Address					
Name of Authorizing Officer	Phone No. / E-Mail					
Signature of Authorizing Officer (I have auth	nority to bind the Corporation)					



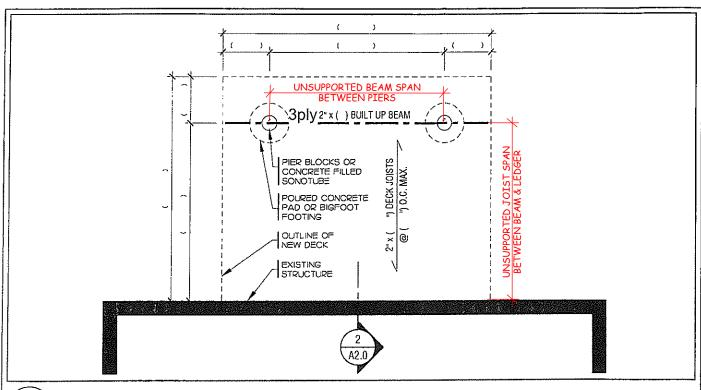
SCALE 3/32" = 1'-0" A1.0/

FOR A SUNDECK

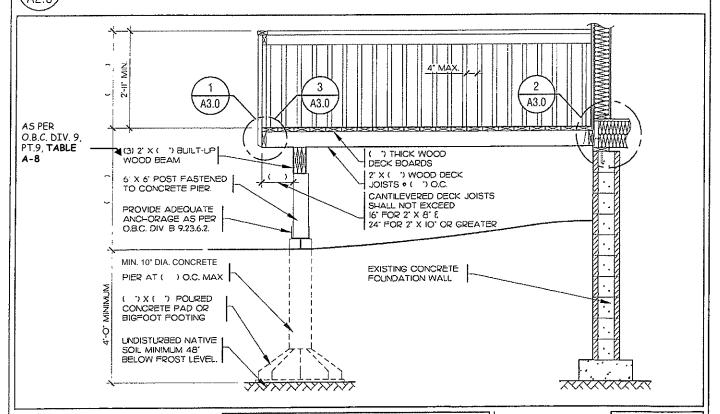
THIS SAMPLE IS INTENDED TO ASSIST THE APPLICANT IN PREPARING THEIR PLAN OF PROPOSED CONSTRUCTION



A1.0 PAGE NUMBER



FOUNDATION PLAN SCALE 1/4" = 1'-0" A2.0,



CROSS SECTION SCA_E 3/8" + 1'-0"

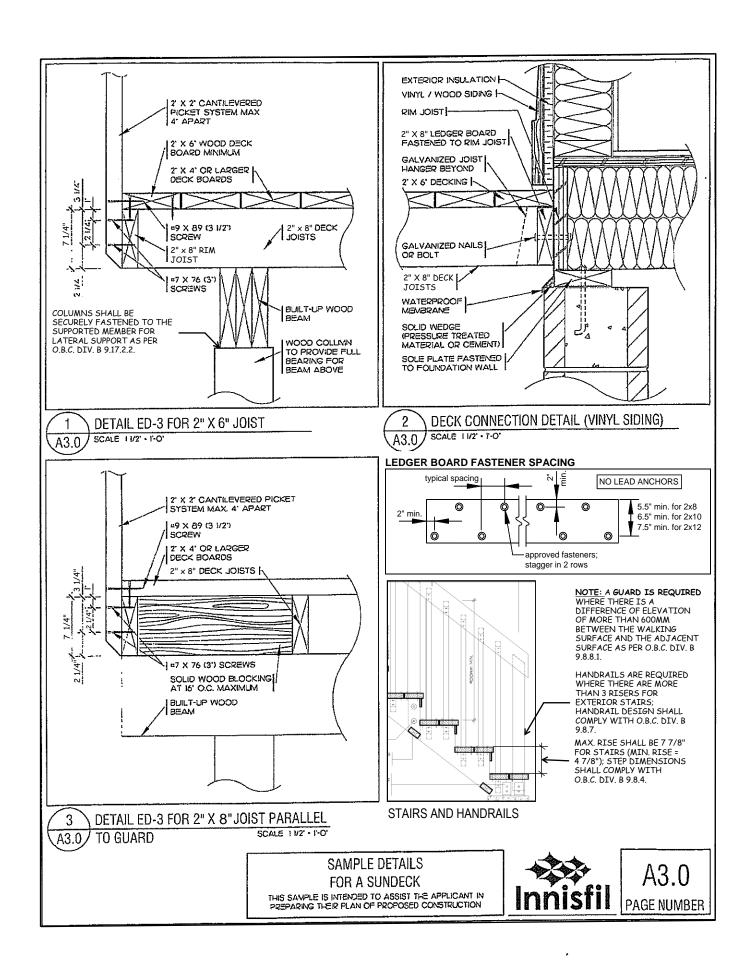
A2.0

SAMPLE DRAWINGS FOR A SUNDECK

THIS SAMPLE IS INTENDED TO ASSIST THE APPLICANT IN PREPARING THEIR PLAN OF PROPOSED CONSTRUCTION



PAGE NUMBER



SPAN TABLES FOR JOISTS, BEAMS PIERS

JOIST SPAN

Size	Spacing	Span	
	12" o/c	12'-0"	
2 x 8	16" o/c	11'-0"	
	12" o/c	14'-0"	
2 x 10	16" o/c	13'-0"	
2 x 12	12" o/c	14'-0"	
2 X 12	16" o/c	14'-0"	

Note: All lumber SPF or better - Solid blocking required if span exceeds 6'-11"

BEAM SPANS

DEAM OF AITO						
loiet enen	Pier spacing					
Joist span	6'-0"	8'-0"	10'-0"	12'-0"	14'-0"	
6'-0"	3 ply 2x8	3 ply 2x8	3 ply 2x8	3 ply 2x10	3 ply 2x12 4 ply 2x10	
8'-0"	3 ply 2x8	3 ply 2x8	3 ply 2x8	3 ply 2x10	3 ply 2x12 4 ply 2x10	
10'-0"	3 ply 2x8	3 ply 2x8	3 ply 2x8	3 ply 2x10	3 ply 2x12 4ply 2x10	
12'-0"	3 ply 2x8	3 ply 2x8	3 ply 2x10 4 ply 2x8	3 ply 2x10	3 ply 2x12 4ply 2x10	
14'-0"	3 ply 2x8	3 ply 2x10	3 ply 2x10 4 ply 2x8	3 ply 2x12 4ply 2x10	3 ply 2x12 4ply 2x10	

PIER SIZES (Diameter in inches)

TEN SIZES (Diameter in inches)							
	Pier Spacing						
	6'-0"	8'-0"	10'-0"	12'-0"	14'-0"		
6'-0"	8"	8"	10"	10"	*		
8'-0"	8"	10"	10"	12"	*		
10'-0"	10"	10"	12"	12"	*		
12'-0"	10"	12"	12"	15"	*		
14'-0"	12"	12"	15"	21"	*		

Note: Sleeve anchors are not permitted

DECK LEDGER TO HOUSE ATTACHMENT - LAG BOLT SPACING (SEE DIAGRAMS)

	JOIST SPAN					
LAG BOLT SIZE	Up to 6'-0" (1.8m)	8'-0" (2.4m)	10'-0" (3.0m)	12'-0" (3.6m)		
1/2" (12.7mm)	32"o.c. (812mm)	16"o.c. (400mm)	16"o.c. (400mm)	12"o.c. (300mm)		
Equivalent 16" O.C. Joist Spacing	Every Other Joist Space	Every Joist Space	Every Joist Space	Each Joist Space with Two Every Other Space		
3/8" (9.5mm)	24"o.c. (610mm)	12"o.c. (300mm)	12"o.c. (300mm)	8"o.c. (200mm)		
Equivalent 16" O.C. Joist Spacing	Two Every Third Joist Space	Each Joist Space with Two Every Other Space	Each Joist Space with Two Every Other Space	Two Each Joist Space Three Every Other Space		

Note: Only approved fasteners shall be used for the ledger-to-house attachment; lag bolts or through-bolts with washers (see the table above for sizing and spacing)